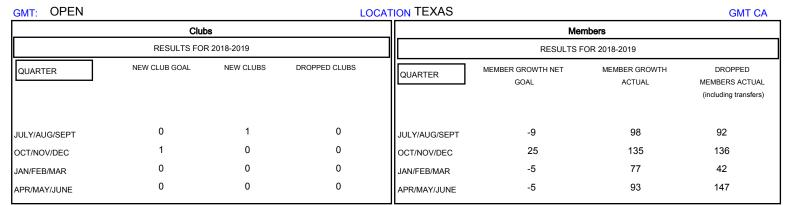
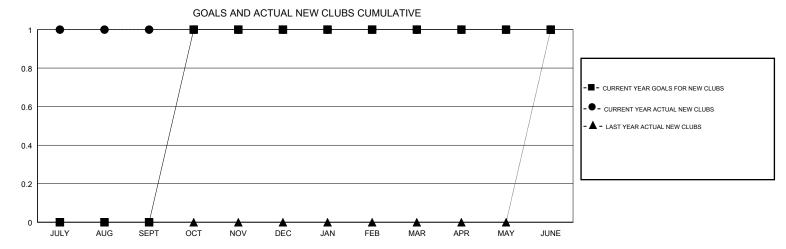


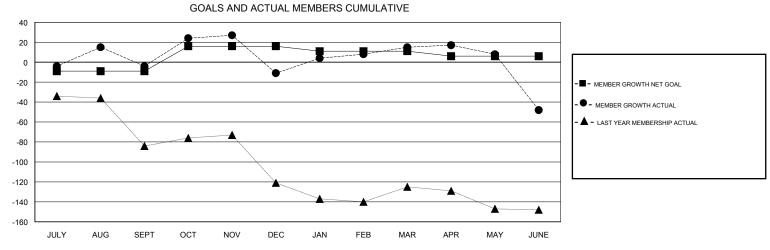
MONTHLY MEMBERSHIP PROGRESS REPORT

District 2 S3

Results as of: 06/30/2019







DROPPED CLUBS: 0 DROPPED MEMBERS		38 CLUBS OF 52 ADDED 1 OR MORE NEW MEMBERS	GENDER DISTRIBUTION MALE 1,183 (63.88%) FEMALE 669 (36.12%) Women Percentage Fiscal Year Goal: 40%	
DECEASED	23	CLICK HERE FOR CUMULATIVE MEMBERSHIP DATA	TOTAL FAMILY UNIT MEMBERS	302
CLUB CANCELLED	0			450
OTHER	394		FAMILY MEMBERS PAYING HALF DUES	153
TOTAL	417			